


Real-time RFI Mitigation for the GMRT Wideband Digital Backend



Kaushal Buch, Ajithkumar B. & Yashwant Gupta (NCRA-TIFR, Pune, India)

Abstract

The Giant Metrewave Radio Telescope (GMRT) is one of the most sensitive instruments for observing astrophysical phenomena at metre wavelengths. Currently, the GMRT is undergoing a major technological upgrade which is aimed at achieving almost seamless frequency coverage from 50 to 1500 MHz, with a maximum instantaneous bandwidth of 400 MHz, which will lead to a significant increase in the sensitivity and capabilities of the radio telescope. While the increase in receiver bandwidth would result in better signal-to-noise ratio, it also likely to encounter higher levels of man-made radio frequency interference (RFI). In order to achieve the expected sensitivity and dynamic range, it is necessary to mitigate the effects of RFI from the astronomical signal. A realtime filtering technique for excision of broadband RFI from the Nyquist-sampled (800 MHz) digital time series of the received signal has been described. This non-linear filter uses robust statistical estimation through Median Absolute Deviation which is followed by filtering of samples that are detected outside the robust threshold. This RFI filter is optimized for operation in real-time on the Field Programmable Gate Array (FPGA) board used for receiving the digitized signal. It is currently being tested with the new GMRT wideband backend (GWB). Initial test results show successful removal of broadband RFI and subsequent improvements in the signal-to-noise ratio. The broad plan for future development of real-time RFI filtering techniques for the upgraded GMRT is also outlined.

Design Features

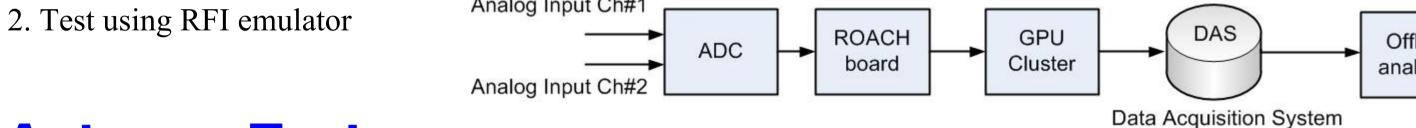
- Parameterized window size maximum 8192 samples
- Threshold calculation and filtering options can be changed on-the-fly.
- Bypass mode for bypassing filtering
- MAD computation on contiguous windows
- 4-bit, 6-bit and 8-bit versions operating at 400 MHz bandwidth
- Filtering options Clipping, Replacement (median, constant value, Gaussian noise)

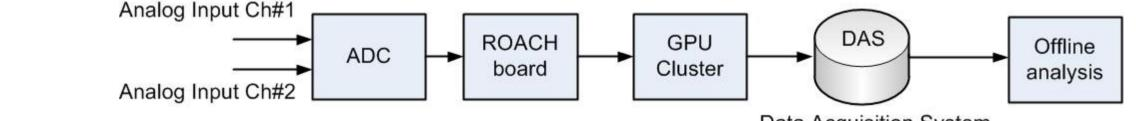
Testing with GMRT Wideband Backend(GWB):

GWB is a wideband signal processing backend consisting of FPGAs and GPU cluster for real time computation of signals received from the GMRT antenna array. GWB can process maximum bandwidth of 400 MHz. Mean to RMS ratio is used for expressing signal to noise ratio in communication receivers. This is a normalized quantity impervious to system gain fluctuations or other scaling parameters in the RF or analog receiver chain.

Real-time RFI filtering was tested with GWB through two types of tests-

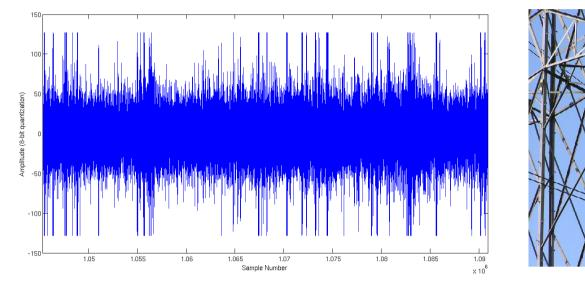
- 1. Antenna Test




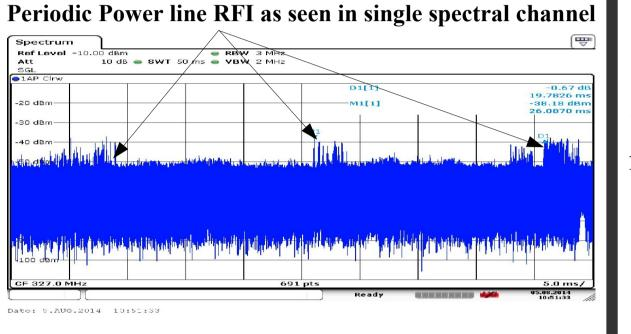


Introduction : RFI and its effects

Impulsive(Broadband)RFI in digitized time series Some Sources of Broadband RFI







• The ITU-R RA.769-2 report [1] defines the level of RFI as detrimental when its presence introduces more than a 10% RMS error in the flux measurement.

Image Courtesy : Wikipedia

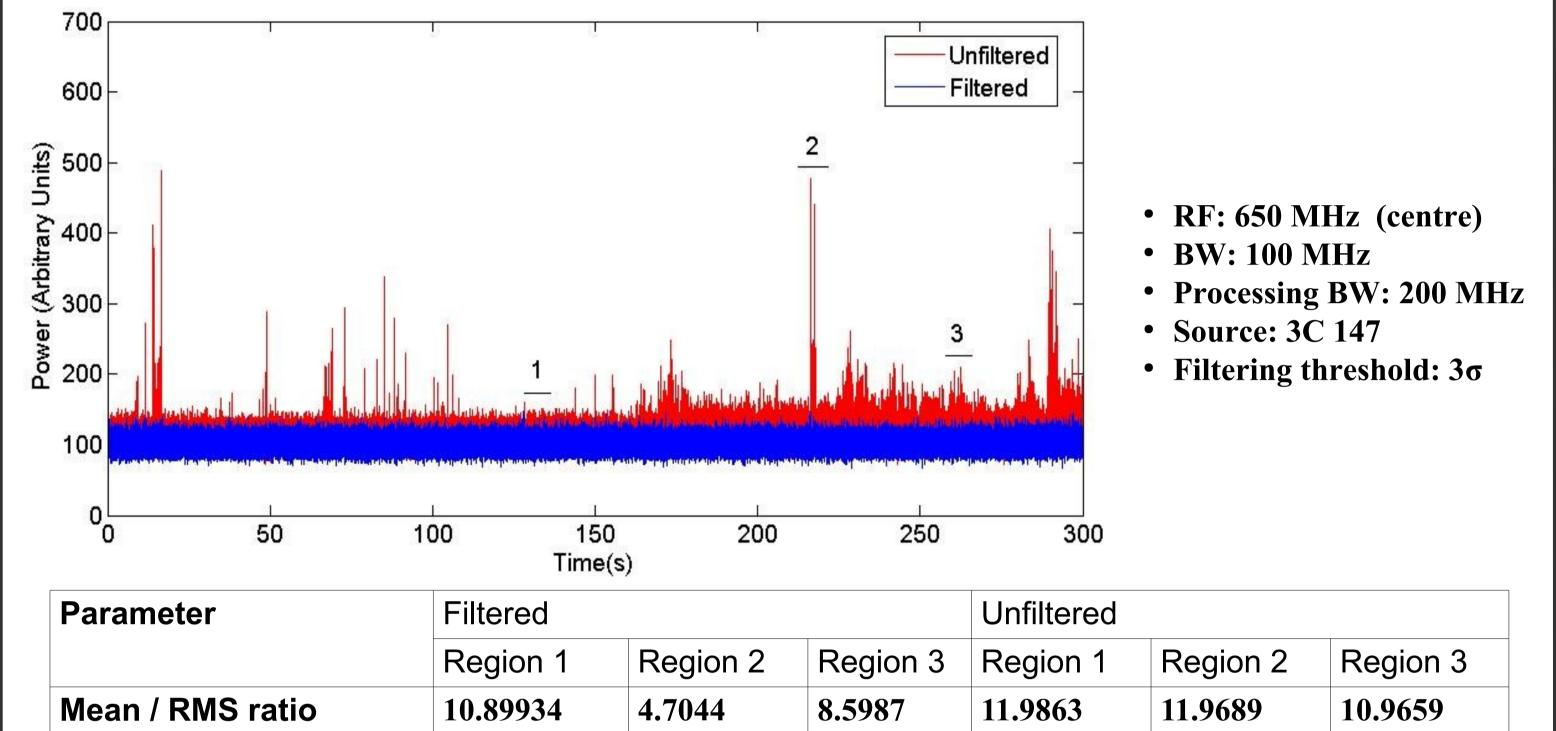
- RFI is classified into two types based on the effects that it produces in the spectrum of the received signal.
 - → Broadband RFI is a noise-like signal that causes an increase in the power level of the entire spectrum, and is usually generated by temporally impulsive events such as sparking and corona discharges in high power transmission lines, automobile ignitions and switching of inductive loads.
 - → Narrowband RFI is the occurrence of an unwanted discrete frequency or a band of frequencies affecting only a narrow part of the receiver spectrum. Narrowband RFI is often produced by communication broadcast transmitters for TV, commercial and short distance radio services, aircraft and satellites.
- In the time-domain, a signal with RFI as observed by a radio telescope can be given as [2]

$$\mathbf{x}(t) = \mathbf{x}_{\rm src}(t) + \mathbf{x}_{\rm sys}(t) + \mathbf{x}_{\rm RFI}(t)$$

- In the above equation, $x_{src}(t)$ is contribution due to astronomical source (desired signal), $x_{svs}(t)$ is the system noise (undesired signal) and $x_{RFI}(t)$ is the RFI signal (undesired signal). System noise is a combination of sky background noise and receiver noise. Both astronomical signal and system noise are zero mean random signals possessing Gaussian distribution. RFI usually possesses non-Gaussian distribution [2].
- Additional power introduced by RFI can be seen as increase in noise temperature of the receiver.
- Due to its non-random nature, the fluctuations in the received power do not reduce at the theoretical rate given by the radiometer equation as $(B * T)^{0.5}$ where B is the receiver bandwidth and T is the integration time
- Strong RFI drives the receiver into its non-linear region and results in contamination of the resultant power spectrum, which results in undesirable effects in the radio images.


Antenna Test

Single spectral channel plot over time from one of the GMRT central square antennas processed through GWB at 1.3 ms time resolution.



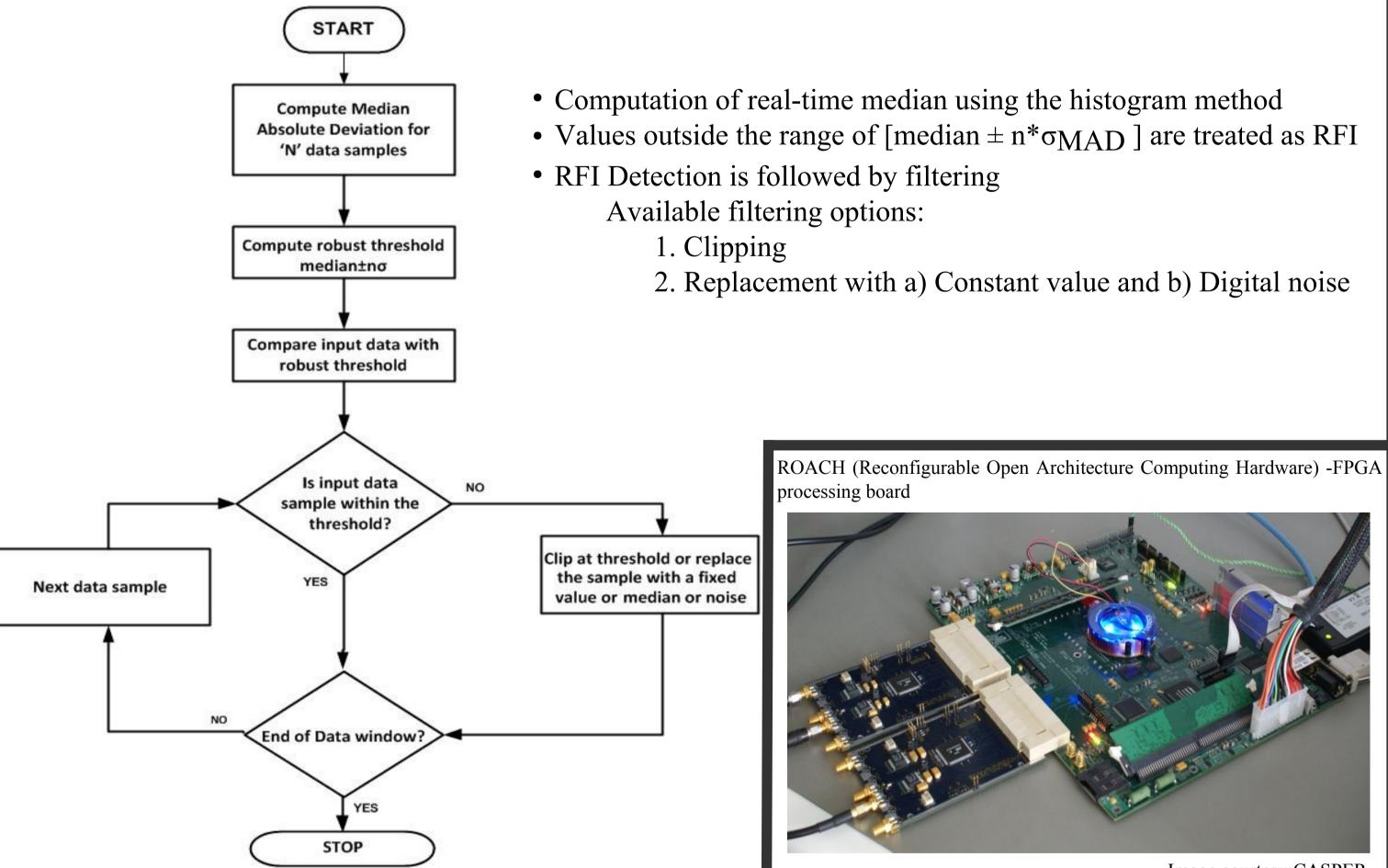
Test using RFI emulator

In order to test the block using controlled inputs, a programmable, versatile broadband RFI emulator was developed. This emulator can generate pulsed noise of desired duty cycle at RF or baseband frequencies.



Real-time RFI detection and filtering using MAD

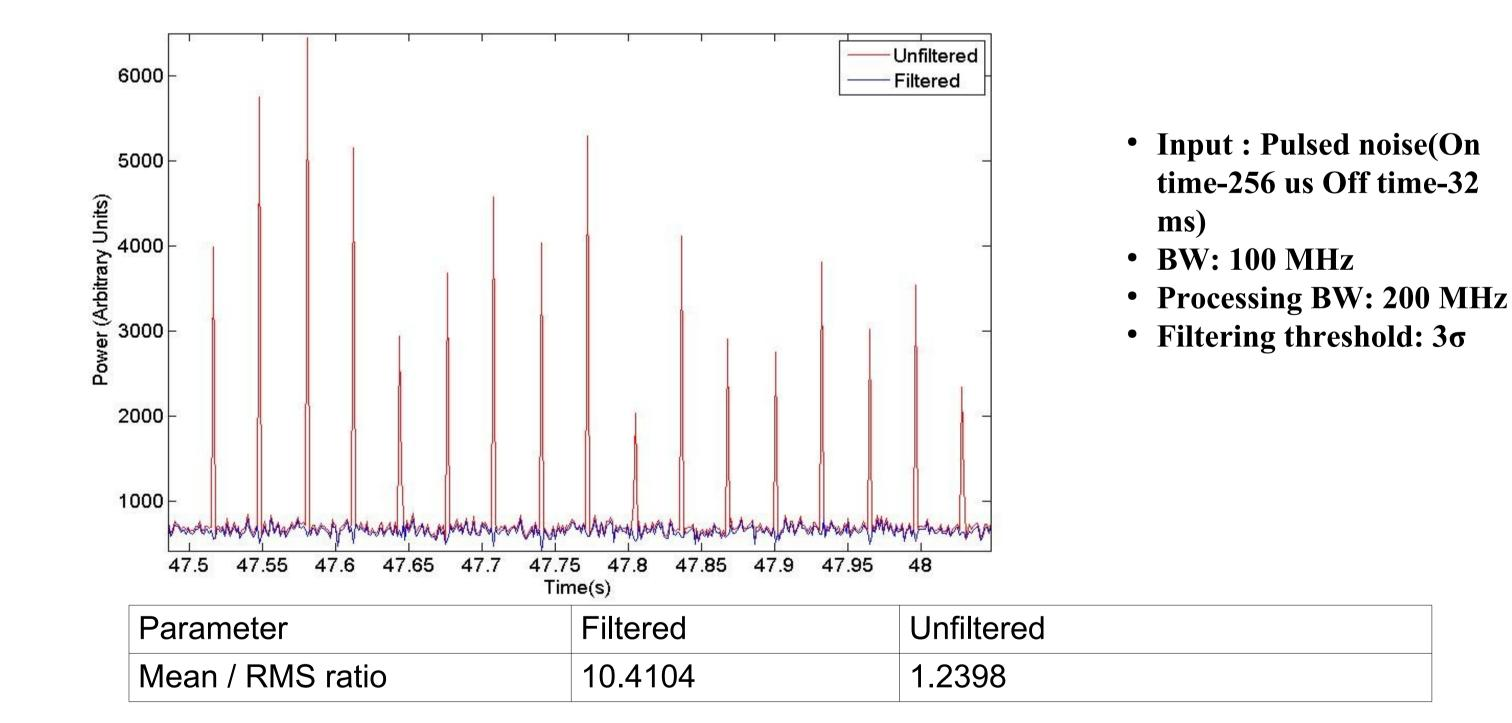
- MAD robust measure of dispersion of data set (up to 50% outliers)
- Obtained by calculating median of the difference of data from the median of data
- 1.4826 times MAD is the standard deviation (for Gaussian distribution)
- $MAD = median (abs (X_i median(X)))$







Top view of Broadband RFI emulator unit



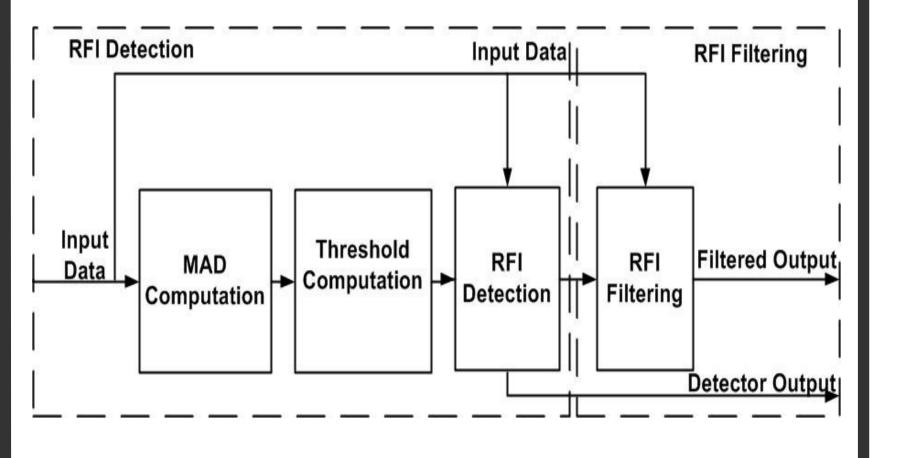
Future plans

- Implementation of record of detected / filtered samples (flag)
- Test the broadband RFI mitigation design with different modes of GWB and optimize the parameters of the

Image courtesy:CASPER

Implementation on FPGA (ROACH Board)

Block Diagram



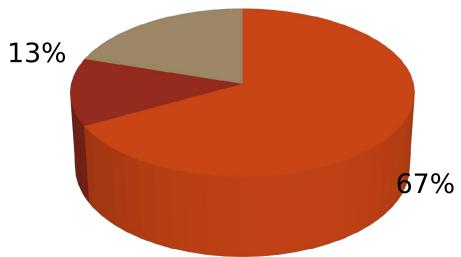
RFI mitigation block [3] was designed using MATLAB-Two RFI mitigation blocks each having 4K Simulink and Xilinx System Generator and implemented on ROACH-1 FPGA board designed by CASPER collaboration window size utilize 67% resources on Xilinx Virtex-5 SX95 FPGA. (https://casper.berkeley.edu/).

Resource Utilization

4K Data window for 8-bit input

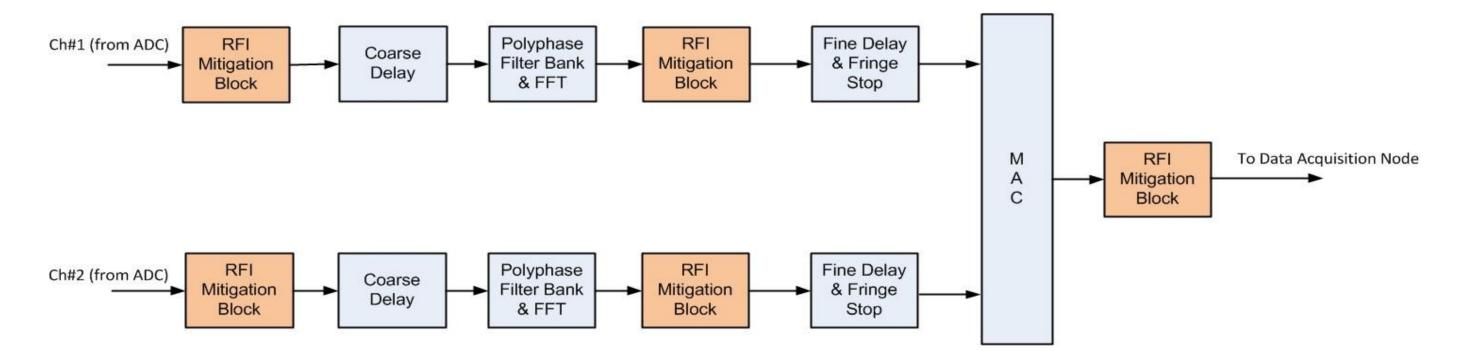
RFI Mitigation Block Data Packetizer Available Resources

20%



design

• Implement real-time narrowband RFI filtering using MAD



In order to remove diverse types of RFI, RFI Mitigation is proposed to be carried out in pre-correlation and postcorrelation domains in the digital subsystem of the GWB.

References

[1] ITU-R RA.769-2, "Protection Criteria for Radio Astronomical Measurements", 2003. [2] P.A. Fridman and W.A. Baan, "RFI mitigation methods in radio astronomy", Astronomy & Astrophysics, 378, 2001, pp. 327-344. [3] Impulsive RFI Excision – CASPER Library Block; https://casper.berkeley.edu/wiki/Impulsive RFI Excision: CASPER Library Block

Acknowledgements : Shruti Bhatporia, Digital Backend Group, GMRT, NCRA-TIFR Digital and Analog Backend Team, GMRT, NCRA-TIFR